



Oneview Healthcare PLC

Legal disclaimer

This presentation contains general information about the activities of Oneview Healthcare PLC (ABRN 610 611 768) (Oneview or Company) which is current as at 29 August 2021. It is in summary form and does not purport to be complete. It presents financial information on a statutory basis, prepared in accordance with International Financial Reporting Standards (IFRS), as well as information provided on a non-IFRS basis. This presentation is not a recommendation or advice in relation to Oneview or any product or service offered by Oneview. It is not intended to be relied upon as advice to investors or potential investors, and does not contain all information relevant or necessary for an investment decision. It should be read in conjunction with Oneview's other periodic and continuous disclosure announcements filed with the Australian Securities Exchange, and in particular the Half Year Results for the period to 30 June 2021 and the Full Year Results for the period to 31 December 2020. These are also available at www.oneviewhealthcare.com.

No representation or warranty, express or implied, is made as to the accuracy, adequacy or reliability of any statements, estimates or opinions or other information contained in this presentation. To the maximum extent permitted by law, Oneview, its subsidiaries and their respective directors, officers, employees and agents disclaim all liability and responsibility for any direct or indirect loss or damage which may be suffered by any recipient through use of or reliance on anything contained in or omitted from this presentation. No recommendation is made as to how investors should make an investment decision. Investors must rely on their own examination of Oneview, including the merits and risks involved. Investors should consult with their own professional advisors in connection with any acquisition of securities.

The information in this presentation is for general information only. To the extent that certain statements contained in this presentation may constitute "forward-looking statements" or statements about "future matters", the information reflects Oneview's intent, belief, or expectations at the date of this presentation. Subject to any continuing obligations under applicable law or any relevant listing rules of the Australian Securities Exchange, Oneview disclaims any obligation or undertakings to disseminate any updates or revisions to this information over time. Any forward-looking statements, including projections, guidance on future revenues, earnings and estimates, are provided as a general guide only and should not be relied upon as an indication or guarantee of future performance. Forward-looking statements involve known and unknown risks, uncertainties and other factors that may cause Oneview's actual results, performance or achievements to differ materially from any future results, performance or achievements expressed or implied by these forward-looking statements. Any forward-looking statements, opinions and estimates in this presentation are based on assumptions and contingencies which are subject to change without notice, as are statements about market and industry trends, which are based on interpretations of current market conditions. For example, the factors that are likely to affect the results of Oneview include, but are not limited to, general economic conditions in any of the territories in which Oneview operates, exchange rates, competition in the markets in which Oneview will operate and the inherent regulatory risks in the business of Oneview. Neither Oneview, nor any other person, gives any representation, assurance or guarantee that the occurrence of the events expressed or implied in any forward-looking statements in this presentation will actually occur. In addition, please note that past performance is no guarantee or indication of future performance.

This presentation does not constitute an offer to issue or sell, or solicitation of an offer to buy, any securities or other financial products in any jurisdiction. The distribution of this presentation outside Australia may be restricted by law. Any recipient of this presentation outside Australia must seek advice on and observe any such restrictions. This presentation may not be reproduced or published, in whole or in part, for any purpose without the prior written permission of Oneview.

All amounts are in Euros unless otherwise specified.

All references starting with FY refer to the financial period ended 31 December 2020 (FY 20). H1 refers to the period ended 30 June 2021 (H1 21).



Our vision

To power personalised, exemplary care experiences



Agenda

•	H1 2021 in Review	9
•	H2 2021 Strategy and Vision	17
•	H1 2021 Financial Results and Key Trends	22
•	ESG	28
•	H2 2021 Outlook	32



H1 was transformational

















Transitioned the Care Experience Platform to the Cloud becoming the first company in our space to do so

Dramatically improved our security posture across the company with ISO 27001 and ISO 27701 certifications

Renewed and expanded with our largest enterprise customer in Australia for a further 5 years

Signed our first Cloud customer in Australia

Signed significant GTM partnerships with Samsung and Caregility

Accepted to Azure Marketplace as a transactable co-sell opportunity

Key customer testimonial from NYU Langone. Click here to access a recording of the webinar



The patient's view

Digital tools to empower patients and families to control their experience and participate in care, deliver virtual care at the bedside, and collect feedback to manage patient experience



CXP Cloud Start



CXP Cloud Enterprise



Market Conditions

The global pandemic helped to dramatically accelerate the overall demand for digital health and forced healthcare providers to think differently about new virtual models of care

The value proposition for bedside technology has been substantially rerated and care experience platforms have undoubtedly moved up the list of capital priorities

Cloud adoption has accelerated out of necessity due to pressure on IT budgets

HOWEVER

Health systems continue to be preoccupied caring for this latest wave of COVID-19 patients

Hospital budgets remain under pressure and are being continually reviewed to assess what the "new normal" operating model looks like

At Oneview we have continued to do everything in our power to:

- a) enable virtual care at existing customer locations;
- b) enhance the value proposition through partnership; and
- c) lower the total cost of ownership for our customers







Pace of digital transformation in healthcare

"Healthcare providers are extremely cost-conscious because they are under constant pressure to improve patient care while maintaining profitability. Cloud solutions support this by reducing the costs of in-house IT infrastructure. Cloud computing also greatly reduces the time required to deploy software, which can take months in on-premises deployments. Cloud software deployment and updates can be conducted remotely and typically very quickly, so employees can spend less time waiting and be more productive"

"In the next 2 years, CEOS expect digitally enabled services to be their organisation's top priority. In the next 5 years, 80% expect improving patient customer experience to be the top priority."

<u>KPMG</u>, 2021

Businesswire.com, July 2021



H1 2021 IN REVIEW



Improving trends in most key metrics

Expanded global footprint – contracted beds up 6% YOY to 11,478

Recurring revenue up 1.3% to €2.6M, reflecting short-term impact to recurring revenue growth as COVID-19 delayed scheduled deployments

Security, scalability and hardware foundations all in place to support accelerated growth in 2022. Strong operational leverage

Projecting ~100% revenue growth in H2 v H1 based on work in progress and current project scheduling

Improvement across key operational performance metrics, delivering reduced cash burn (-61% yoy)

Strengthened governance with the appointment of Nashina Asaria to the Board. 75% of non-execs are active participants in North American healthcare industry



H1 2021 Financial Highlights

	H121 €m	H120 €m	Variance (HY21 – HY20)
Recurring revenue	2.6	2.6	1%
Total revenue	3.4	3.0	+13%
Gross margin	2.0	2.1	-4.5%
Cash operating expenses*	(5.5)	(6.1)	-9%
Operating EBITDA (Loss)*	(3.5)	(4.0)	-12%
Net loss after tax	(4.4)	(5.6)	-22%
Cash balance	5.01	6.80	-26%
Net cash used in operating activities	(2.00)	(5.11)	-61%
Total beds live	9,121	9,068	+1%

Growth in revenue:

Total revenue up by 13% to €3.4m as certain previously delayed installations proceeded, following COVID-19 delays. Annualised exiting recurring revenue run rate of €5.6m based on June 2021 revenue.

Improved operational performance:

Continued focus on cost control reduced operating expenses by 9% and improved operating EBITDA by 12% to a loss of €3.5m.

Reduced cash burn:

Cash balance of €5.0m reflects significant reduction in operating cash burn.



^{*} Excluding depreciation, amortisation, impairments, restructuring costs and non-cash expenses

Operational drivers

Cloud

Extremely positive response to Cloud product launch in March

Hardware

- Android OEM Hardware strategy finalized will pay dividends in 2022
- Completed comprehensive testing of new Android hardware
- Deployed next generation Android STBs to customer sites and received first shipment of Android AIOs
- Social Mobile AIO is the single largest tablet to be certified by Google globally and is UL 60601 certified for the healthcare industry. Fills a significant unmet need in the market
- These will enable conversion of all remaining Windows devices in 5,027 beds to Android beginning with Epworth this year and continuing in FY2022

Security

 Completed ISO Certification and introduced quarterly external pen testing of our software adding further comfort to customers

Sales & Marketing

 Appointed new marketing manager in the US and enhanced Hubspot CRM to enable sales and marketing automation and provide better insights on lead generation, pipeline performance and sales conversion



Wetek Coax Box



Social Mobile All in One



What does this mean for H2

Currently in active conversations to migrate our three largest US customers to Cloud. Two of our largest Australian customers are also adopting "Cloud-first" strategies for 2022. This could see up to 5,500 existing live beds migrating to Cloud in 2022

The delivery of OEM Android hardware will allow us to sunset our Gen 2 windows platform in 2022 which is still deployed in 5,027 live beds

This will materially lower support costs across the company and eliminate the need to support Windows hardware

Significant acceleration in revenues and cash-flow in H2, reaffirming FY Revenue Guidance of ~€10.4m

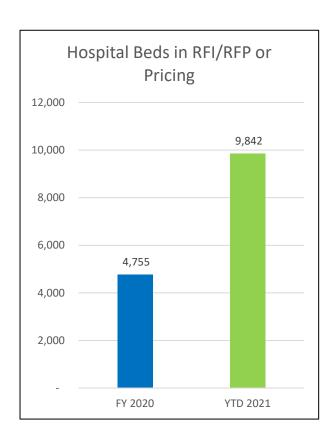
Recently added 6 additional project management and tech solutions staff in the key US market in line with strong growth in the sales pipeline

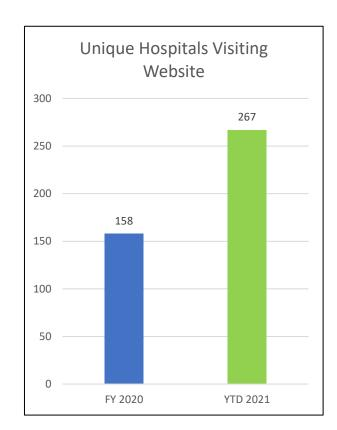
Regis Aged Care mediation scheduled on Sept 16th

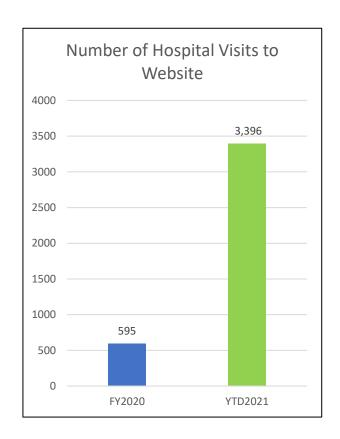


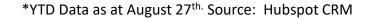


Commercial Activity – Key Indicators











Key contracts executed





Northern Health

Northern Health is the major provider of acute, maternity, sub-acute and specialist services in Melbourne's rapidly growing outer north. The hospital cares for over 94,000 patients and services are provided through four main campuses



Children's Hospital & Medical Center is a non-profit regional pediatric specialty health care center located in Omaha, Nebraska. Following an initial contract for 199 beds in their new tower, a rapid expansion contract for 75 devices was signed in H1 2021 for their existing facility.



Epworth HealthCare, the largest not for profit private health service in Victoria and our largest enterprise customer signed on for a further 5 years and will be the first to deploy the next generation Android All-in-Ones at their new 63 bed tower at Epworth Eastern in the coming months.



Breaking news ...

Today we went live in 281 beds at the Omaha Children's Hospital in Omaha, NE.

















"The global pandemic has impacted every walk of life. While the impact of COVID-19 was substantial on businesses, some industries fared much better than others in these difficult times. Moreover, research suggests that enterprises are looking at future-forward innovation to counter persistent challenges. The trends are clearly indicating significantly higher levels of cloud adoption. Many IT professionals believe that more than 90% of workload will be transferred to the cloud from the prepandemic figure of 60% within five years."




Samsung partnership update

SAMSUNG

- Focus for H1 was enabling resellers to contract Cloud Start
- Resellers anticipating more demand for Cloud Enterprise
- Market segmentation by product offering
- Currently working with Samsung and resellers to extend the GTM model to enable resale of Cloud Enterprise
- Co-marketing activities underway

SAMSUNG

Hospital Care Patient Engagement



Empowering the patient with Samsung and Oneview digital health solutions.

Hospitals can increase their patient satisfaction scores through technology solutions built by Samsung and its partners. Samsung is now providing single-SKU bundled solutions for patient engagement that include a secure mobile device and partner software applications. These bundles enable hospitals and healthcare providers to improve patient usability and functionality, while reducing the need for multiple generic devices. In addition, hospitals will now be able to own a fully integrated SKU solution that can be easily deployed within the hospital system.

- · Help patients gain easy access to information
- · Increase patient engagement
- Improve overall health outcomes

Incre

Increase patient satisfaction

- Intuitive touchscreens offer patients ease of use
- · Empowering patients can lead to improved satisfaction scores
- · Hospital staff can devote more resources where neede



≥ Improve efficience

- Samsung devices can handle a wide range of healthcare solutions, reducing the need for single-use devices
- Samsung devices can reduce clinician workload by providing patient access to multiple hospital sectors



Simplify remote device configuration and management The Samsung platform allows easy remote device enrollment,

- configuration and management

 Automatically provision devices, and update software.
- Automatically provision devices, and update software, wallpapers, profiles and more



HIPAA-ready securi

- Samsung Knox protects Protected Health Information (PHI) with end-to-end security, including a government-certified encryption module
- Enable factory resets while loading custom configurations, ensuring removal of data from devices and reducing recycle time by up to 75 percent
- Devices can be remotely wiped of all data if lost or stolen, including PHI

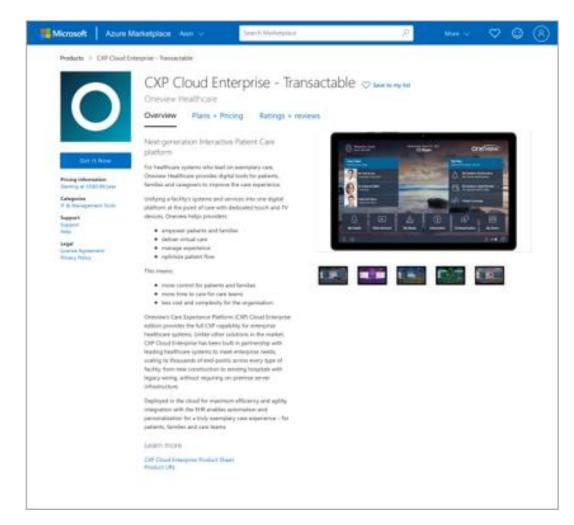
Contact Us: samsung.com/healthcare



Microsoft partnership update

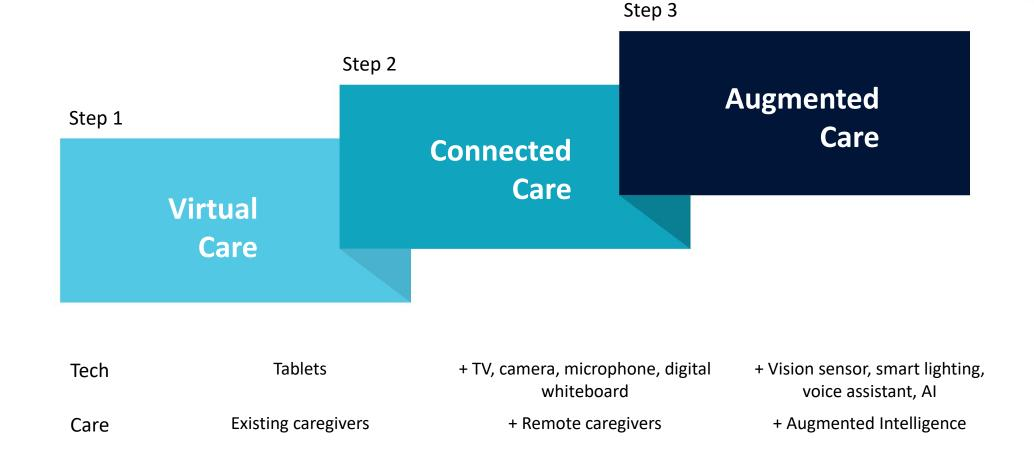


- Cloud Enterprise available in the Azure Marketplace
- Fully aligned with Microsoft's co-sell incentive programs
- Microsoft Account
 Executives incentivized to refer leads
 and help close deals
- Makes it easier and more economical – for Microsoft customers to procure Oneview





The smart room vision



"The Accenture Digital Health Technology Vision surveyed 399 healthcare executives across six countries to learn from their perspectives.

- Healthcare executives (81%) say the pace of digital transformation for their organization is accelerating.
- Most (93%) report that their organization is innovating with an urgency and call to action this year."

Accenture, June 2021



H2 2021 Financial Results and Key Trends

"Everyone should take comfort from the fact that the most advanced healthcare organizations in the world have announced major cloud initiatives after much deliberation and due diligence."

Source: https://www.entrepreneur.com/article/363124

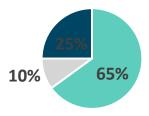


Corporate Overview

Ticker	ASX: ONE			
Share Price (AUD)	\$0.365			
Current shares on issue (undiluted)	435.3 m			
Capitalisation	\$158.9 m			
Restricted Share Units & Share Options				
Restricted Share Units	16.7 m			
Share Options	13.3 m			
Fully Diluted Shares	465.3 m			
Values as at 26 August 2021				



Ownership Structure





HY2021 Income Statement

- Total revenue up 13%
- Recurring revenue increase of 1%. Growth constrained by lack of access to hospital sites
- Gross profit slightly decreased due to changed product mix (higher proportion of non-recurring revenue and thus higher costs)
- Reduced operating expenses by 9% (excl. Restructuring expenses) thus improving operating EBITDA (loss) to €3.5m.
 D&O insurance increase driving increase in admin costs
- Net loss after tax reduced to €4.4m (down from €5.6m in HY2020)

€ millions	HY21	HY20	VARIANCE % (HY21 – HY20)
Recurring revenue	2.60	2.57	1%
Non recurring revenue	0.80	0.45	79%
Total revenue	3.40	3.01	13%
Cost of sales	(1.39)	(0.91)	52%
Gross profit	2.01	2.10	-4%
Sales and marketing expenses	(0.78)	(0.93)	-16%
Product development and delivery expenses	(3.56)	(4.28)	-17%
General and administrative expenses	(1.20)	(0.89)	36%
Operating EBITDA - continuing operations	(3.53)	(4.00)	-12%
Restructuring expenses	0.00	(0.66)	N/A
Operating EBITDA	(3.53)	(4.65)	-24%
Non cash share based expenses	(0.53)	(0.29)	82%
EBITDA	(4.07)	(4.94)	-18%
Depreciation	(0.22)	(0.18)	22%
Amortisation/Impairment losses	(0.11)	(0.13)	-17%
EBIT	(4.40)	(5.26)	-16%
Net finance income/ (costs)	0.03	(0.35)	
Loss before tax	(4.38)	(5.61)	-22%
Income tax expense	(0.03)	(0.00)	
Loss after tax	(4.40)	(5.61)	-22%



HY2021 Balance Sheet

- Cash balance of €5.0m
- A\$1 million (€645k) investment from strategic investors

€ millions	as at 30-Jun-21	as at 31-Dec-20
Assets		
Cash and cash equivalents	5.01	6.80
Trade and other receivables	3.91	3.96
Property, plant and equipment	1.46	1.65
Intangible assets	1.08	1.03
Other assets	0.84	0.80
Total assets	12.29	14.25
Liabilities		
Payables	(5.11)	(5.30)
Lease liabilities	(1.36)	(1.51)
Deferred income	(2.88)	(3.37)
Other liabilities	(1.97)	0.00
Total liabilities	(11.33)	(10.18)
Net assets	0.97	4.07
Equity		
Contributed equity	108.09	107.18
Reserves	2.75	2.73
Retained profits	(109.88)	(105.84)
Total equity	0.97	4.07



HY2021 Cash Flow

- Net cash of €5.0m at 30 June 2021
- Customer receipts up 61% YoY
- Total operating cash outflow of €2.0m, down
 61% on the pcp
- Continued tight cost control initiatives resulted in significantly reduced operating expenses and cash burn

€ millions	HY21	HY20
Cash flows from operating activities		
Receipts from customers	4.80	2.98
Payments to suppliers & staff	(6.69)	(8.08)
Finance charges paid	(0.06)	(0.01)
Income tax paid	(0.04)	(0.01)
Net cash used in operating activities	(2.00)	(5.11)
Cash flows from investing activities		
Purchase of property, plant and equipment	(0.03)	(0.03)
Acquisition of intangible assets	-	(0.16)
Net cash used in investing activities	(0.03)	(0.19)
Cash flows from financing activities		
Proceeds from issue of shares net	0.65	0.00
Transaction costs	(0.37)	0.00
Drawdown of borrowings	-	0.39
Repayment of lease liabilities	(0.14)	(0.16)
Net Cash generated by financing activities	0.13	0.22
Net (decrease) / increase in cash held	(1.90)	(5.07)
Foreign exchange impact on cash and cash equivalents	0.10	(0.12)
Cash and cash equivalents at beginning of financial period	6.80	10.26
Cash and cash equivalents at end of financial period	5.01	5.07



Regis Healthcare update ...

Following comprehensive legal advice, the Company has launched a legal claim in the Supreme Court of Victoria, Commercial Court against aged care operator Regis Aged Care Pty Ltd (a wholly owned subsidiary of Regis Healthcare Limited) for breach of the Collaboration Agreement between the two companies, seeking damages for loss of opportunity of A\$21.4 million or reliance loss in the alternative and for misleading and deceptive conduct.

A hearing in the Supreme Court of Victoria, Commercial Court between Oneview Healthcare Pty. Ltd and Regis Aged Care Pty. Ltd. has directed both parties to mediation, which is scheduled for 16 September 2021.



ESG





Why is Oneview committed to ESG?

Sustainable practices can:

Attract more customers, lower energy consumption and reduce operational costs

Lead to greater social credibility, attract talent, boost employee morale and build stronger community relations

Lead to government support, subsidies, overcoming increasing regulatory pressure and better investor relations



Oneview's Purpose Statement

Unifying the care experience

For healthcare systems who lead on exemplary care, Oneview Healthcare provides digital tools for patients, families and caregivers to improve the care experience.

Unifying a facility's systems, content and services into one digital platform with dedicated devices at the point of care, Oneview helps deliver more control for patients and families, more time for care teams, and less complexity for executives and IT teams.

Oneview demystifies the experience for the patient and their loved ones by providing contextualised real-time information in the patient's primary language. This helps patients navigate their hospital experience so that they return home, safer, faster and less likely to readmit, thereby reducing the overall burden on the health system. Improving a patient's health literacy with customised education content during their stay improves the likelihood of them following their care plan post-discharge.

Simplifying the workflow for nurses and providing video call capabilities and language interpretation services, allows for safe two-way dialogue between patients and their care teams and reduces the usage of PPE. This also reduces the need for physicians to travel across multiple sites in large complex healthcare systems, freeing clinician's time and allowing them to be more productive. The provision of video visitation and entertainment and calming content helps avoid the feeling of isolation and depression for patients when they are at their most vulnerable. It can also provide gaming and fun activities as a distraction for pediatric patients.

The provision of concierge services at the bedside allows for non-critical tasks to be diverted away from nursing allowing nurses to focus on the delivery of care. This is particularly critical given the well documented global shortage of nursing talent.



Q2 Progress Dashboard

Oneview Healthcare

ONE

LEGEND

- E Explanation
- D Development
- R Reported
- V Verified
- A Audited

ESG Quar	terly Progress Dashboard - Q2	MATERIAL	PRIORITY	TIME	FRAME	DISCLOSURE	MATURITY A1 A2 A3 A4 A5
GOVERNANCE	GO-01-A Setting purpose	Υ	Υ	Q2	2021	V	VVVVV
	GO-02-A Governance body composition	Υ	Υ	Q3	2021	R	RRVVV
	GO-03-A Material issues impacting stakeholders	Υ	Υ	Q1	2021	R	R R R R
	GO-04-A Anti-corruption practices	Υ	Υ	Q2	2021	D	V D D
	GO-04-B Mechanisms to protect ethical behaviour	Υ	N	-	=	V	VV
	GO-05-A Integrating risk and opportunity into business process	Υ	Υ	Q1	2021	R	RRRRR
PLANET	PL-01-A GHG emissions	N	N	-	-	Е	EEEE
	PL-01-B TCFD implementation	N	N	-	-	E	EEEE
	PL-02-A Land use and ecological sensitivity	N	N	-	-	E	Е
	PL-03-A Water consumption	N	N	-	-	Е	Е
PEOPLE	PE-01-A Diversity and inclusion	Υ	Υ	-	-	٧	V V V V
(22)	PE-01-B Pay equality	Υ	Υ	Q2	2021	R	VVVR
	PE-01-C Wage level	Υ	Υ	Q3	2021	D	V D
	PE-01-D Child, forced or compulsory labour	N	N	-	-	D	D
	PE-02-A Health and safety	Υ	N	Q3	2021	R	V D
	PE-03-A Training provided	Υ	N	-	-	V	VV
PROSPERITY	PR-01-A Rate of employment	Υ	Υ	Q3	2021	D	D D
$(\not \! \! /)$	PR-01-B Economic contribution	Υ	Ν	-	-	V	VV
	PR-01-C Financial investment contribution	Υ	Ν	-	-	V	VV
	PR-02-A Total R&D expenses	Υ	Ν	-	-	V	V
	PR-03-A Total tax paid	Υ	N	_	_	V	V

H2 2021 Outlook

- FY revenue guidance on track
- Key drivers:
 - GTM Strategy building momentum
 - Microsoft's Azure Marketplace
 - Virtual models of care now a priority for healthcare systems
 - Material expansion opportunities with existing customers enabled by delivery of new Android hardware
- Key risks:
 - Hospital budget pressures
 - Further worsening of Covid in key markets



Conclusion

Under the direction of our technology leadership we have dramatically transformed the Company during the "Covid year" when customers pulled back from purchasing, and now have a Cloud based product line, a dramatically enhanced security posture and a lower cost structure.

We have put the foundations in place to accelerate new feature development and signed important GTM partnerships, positioning us to accelerate growth as we emerge from the pandemic.



Questions?

Sources

Slide 8

https://www.businesswire.com/news/home/ 20210728005449/en/2021-Thematic-Research-into-Cloud-Computing-in-Healthcare---Featuring-Amazon-Microsoftand-Google-Among-Others---ResearchAndMarkets.com

<u>Healthcare CEO Future Pulse - KPMG Global</u> (home.kpmg)

Slide 17

https://www.hcltech.com/blogs/holding-handscloud-reimagining-healthcare-global-crisis





Unifying the care experience.